

RESOURCE APPENDIX for DWCC's Response to TSP RFI Answers

Review of the regulatory framework for text-based message relay services

CRTC TNC 2017-33

November 7, 2017

APPENDIX A - IMAGES and SCREENSHOTS

Australia

Australians have integrated relay systems and all are integrated into one application, as seen in the screenshot:

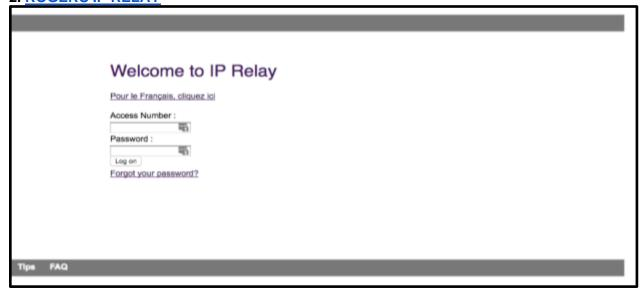


POWERS OF OBSERVATION: APPENDIX IMAGES of IP RELAY CLIENT LOGIN SCREENS

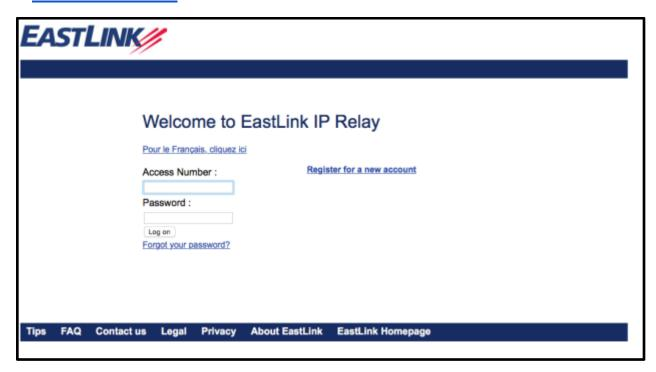
1. TELUS IP RELAY



2. ROGERS IP RELAY



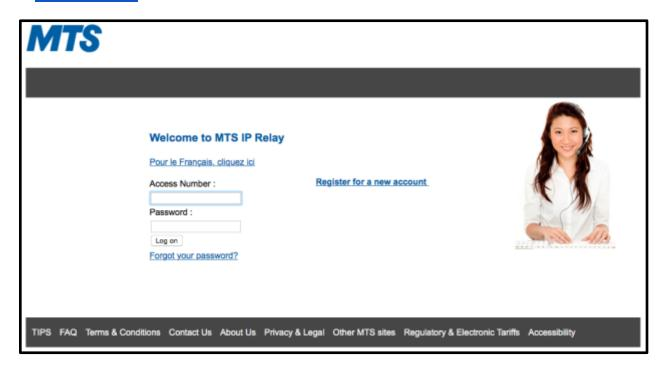
3. EASTLINK IP RELAY



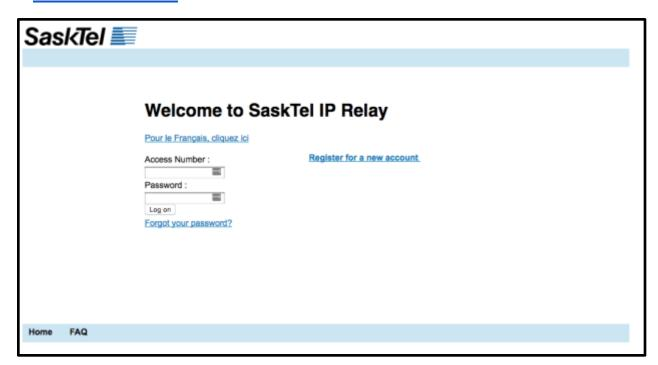
4. COGECO IP RELAY



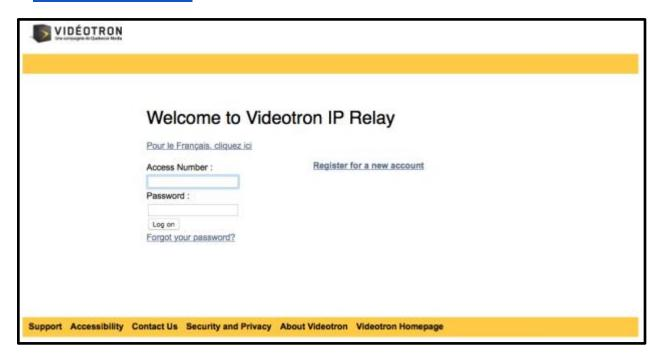
5. MTS IP RELAY



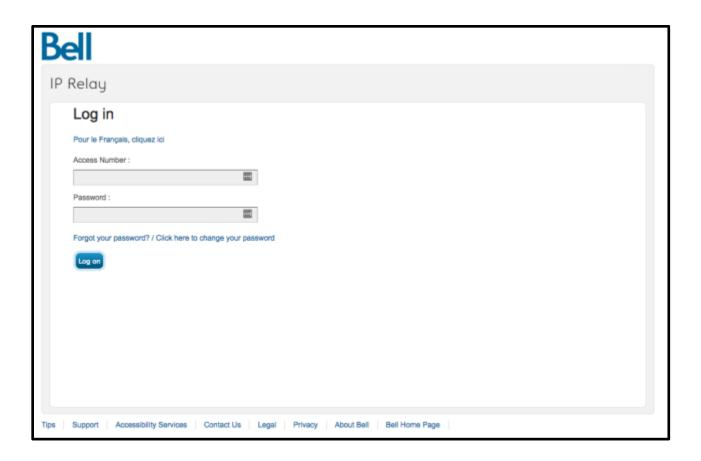
6. SASKTEL IP RELAY



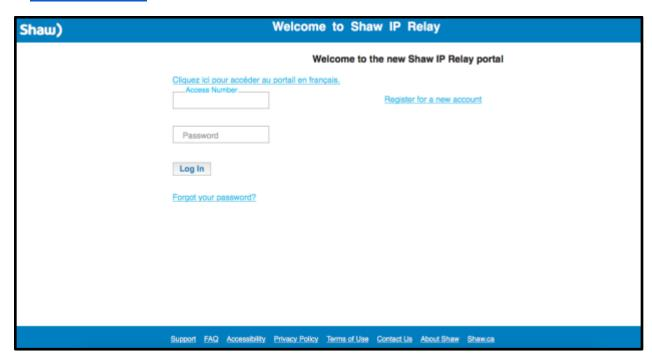
7. VIDEOTRON IP RELAY



8. BELL IP RELAY



9. SHAW IP RELAY

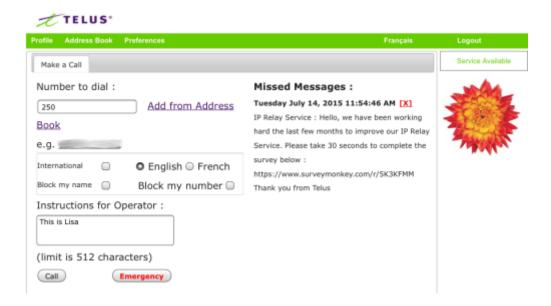


10. FREEDOM MOBILE IP RELAY




Screenshots of Non-Responsive IP Relay on Smartphone (iPhone) Internet Browser

Horizontal view



Vertical View - had to scroll screen right to left then left to right to carry on conversation, screenshot 3 times:







Images of REDACTED & Cumulative Reports

Estimates for Tariff Year 2017-2018								
Provider	revenue	revenue requirement	Profit	Expenses				
Hamilton								
Purple								
Sorenson								
Sprint								
total	\$ 778,035,520.54	\$ 520,900,333.87	\$ 257,135,186.67	\$ 517,321,179.07				

Based on a MARS rate of 1.9467

Source: Exhibit 201-3

Projected vs Paid During November 2011

		Interstate CTS					
Category	Interstate TRS	vco	IP	Interstate STS	IP CTS	All VRS	Total
Projected Minutes	469,976	1,004,153	4,297,184	15,360	2,635,312	8,833,205	
Rate Per Minute	\$ 1.8611	\$ 1.7630	\$ 1.2920	\$ 2.9921	\$ 1.7630	Multiple	
Projected Support	\$ 874,673	\$ 1,770,321	\$ 5,551,961	\$ 45,959	\$ 4,646,056	\$ 46,909,004	\$ 59,797,975
Total Support Paid*	\$ 785,457	\$ 1,435,447	\$ 3,374,293	\$ 34,778	\$ 4,718,440	\$ 45,876,674	\$ 56,225,089
Diff. Projected vs. Paid	\$ (89,216)	\$ (334,874)	\$ (2,177,668)	\$ (11,181)	\$ 72,384	\$ (1,032,330)	\$ (3,572,886)
% Difference	-10.2%	-18.9%	-39.2%	-24.3%	1.6%	-2.2%	
# of Providers Paid During Month	5 (AT&T, Hamilton, KRSI, Sprint, Purple)	4 (AT&T, Hamilton, Sprint, KRSI)	7 (AT&T, CAC, Hamilton, Sorenson, Purple Comm, Sprint, American Network)	5 (AT&T, KRSI, Hamilton, Sprint, Purple)	6 (AT&T, Hamilton, Sprint, American Network, Sorenson, Purple)	9 (AT&T, CAC, Purple, Sorenson, Sprint, Healinc, SNAP, CSDVRS, American Network)	

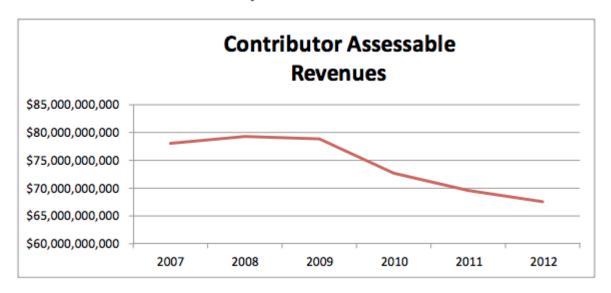
^{*} May include support for minutes of services during past periods

Cumulative Rate-Year to Date Reimbursements to Providers

Category	Interstate TRS	Interstate CTS VCO	IP	Interstate STS	IP CTS	VRS	Total
Jul 2011-Nov 2011	\$ 4,201,220	\$ 6,926,511	\$ 21,925,800	\$ 177,289	\$ 20,915,640	\$ 231,104,172	\$ 285,250,633
Jul 2010-Nov 2010	\$ 5,053,833	\$ 6,413,008	\$ 29,997,810	\$ 200,667	\$ 7,151,617	\$ 235,848,238	\$ 284,665,173

Source: 2012 Reporting

contributions for 2011 - 2012 Fund year.



APPENDIX B - LINKS

UNITED STATES OF AMERICA

Message Relay Services Statistics and Reporting

Rolka Loube Public Utility and Telecommunications Consulting FORMS and REPORTS

http://www.rolkaloube.com/formsreports

83 page Interstate TRS Fund Report - July 2012 to June 2013 https://www.fcc.gov/general/telecommunications-relay-services-trs

Interstate Fund TRS Performance Status Report July 2011 to July 2012 https://ecfsapi.fcc.gov/file/7021915099.pdf

2011 Example of Reporting: https://ecfsapi.fcc.gov/file/7021690417.pdf

FCC

Updated STATS documents: Link with all 2017 TRS Report PDF links: https://www.fcc.gov/ecfs/filing/1060251756288 and all the individual links below:

Exhibits:

Exhibit 201-3.pdf - Exhibit 1-3
IP CTS Historical
Cost Rate Data Comparison

Exhibit 201-3.1.pdf - Exhibit 1-3.1 Estimates for Tariff Year 2017-2018

Exhibit 201-3.3.pdf - Exhibit 1-3.3

IP CTS Optional Rate

Requirement Comparison

Exhibit 202.pdf - Exhibit 2 REVISED

RL Recommendation with retroactive reimbursement to January 2016

OTHER REPORTS OF INTEREST -

TRS by State - Complaint Log Summaries Annual Reports of TRS Informal Complaints: https://apps.fcc.gov/edocs_public/attachmatch/FCC-17-86A1.pdf

AUSTRALIA

- 1 National Relay Service quarterly performance report—quarter 4, 2016–2017 https://www.communications.gov.au/documents/national-relay-service-quarterly-performance-report-quarter-4-2016-2017
- 2 National Relay Service quarterly performance report quarter 3, 2015-2016
- A. Download file directly from Australia Communications website
- B. Direct link to PDF uploaded onto our website

UNITED KINGDOM

BT NGT Annual Report - October 2016-v1

https://ngts.org.uk/content/news/NGT%20Annual%20Report%20Oct%202016 v1.pdf

NEW ZEALAND

Informational Brochure link -

https://www.nzrelay.co.nz/Media/Resources/NZRelayServices.pdf

Choice of Telecommunications access in one page - click "Deaf " then "View Matched Services" and see how many telecom options there are available: https://www.nzrelay.co.nz/Users (7)

Mobile Text Relay (MTR) - http://nzvis.co.nz/mtr/

Internet Relay - https://www.nzrelay.co.nz/Services/InternetRelay

Support link - http://nzvis.co.nz/support/

DEAF WIRELESS CANADA CONSULTATIVE RESOURCE LINKS

All DWCC's documents for CRTC TNC 2017-33 are posted here:

http://www.deafwireless.ca/index.php/2017/07/21/tty-ip-relay-services-services-derelais-ip-et-ats-crtc-tnc-adp-2017-33/

CNSDB's RESPONSE to TSP RFI ANSWERS

PDF - http://www.deafwireless.ca/wp-content/uploads/2017/11/CNSDB-Reply-to-TSP-RFI-Responses-for-TNC-2017-33-06-November-2017-FINAL-with-LOGO.pdf

WORD - DOWNLOADABLE -

http://www.deafwireless.ca/wp-content/uploads/2017/11/CNSDB-Reply-to-TSP-RFI-Responses-for-TNC-2017-33-06-November-2017-FINAL-NO-IMAGES.docx